

Dynasty Prestinvest Flexible Income

30 April 2024

Investment Objectives

The investment objective of the Sub-Fund "Dynasty Prestinvest Flexible" Income is to achieve long term capital growth by investing in a balanced portfolio, composed of mainly fixed income securities. and in a lesser extent of equities.

Market Comment

In April, the good performance of the US economy and quality results significantly delayed the FED rate cut, which had a negative impact on equity markets (-3.8% worldwide, -4.2% in the US and -3.2% in Europe).

This new fund was launched on May 12, 2023. The performance of the class F (EUR) share of the **Dynasty Prestinvest Flexible Income** fund is down by **-0.6%** in April, bringing the performance of the fund to **+5.6%** since its inception (12th May 2023).

At the end of April, 97.3% of the portfolio is invested.

The average YTM of the fund stands at **4.3%**. The average credit sensitivity is at **3.4** and the average rating is **BBB+**. The fund is invested through **80** positions.



AUM: 31,9 M€

otprint #

es

Laurent PLUCHARD +352 2469 77 642 laurent.pluchard@dynasty-am.lu

Henri RAYOT +352 2469 77 644 henri.rayot@dynasty-am.lu

Performances & Statistics

share	NAV	1 month	YTD	3 years ann.	5 years ann.	2023	2022	2021	2020	2019	2018	2017	2016
F EUR	105,59	-0,6%	0,3%										

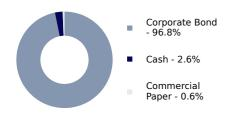
Risk ratio	
Yield to Maturity	4,4%
Credit Sensitivity	3,4
Interest Rate Sensitivity	3,4
Credit Spread	114 bp
Notation moyenne	BBB+

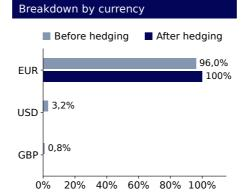
Source: Moody's ESG Solutions / DYNASTY AM



Main position - Cumulated top ten: 27,0% Countr Ontario Teachers' Finance 1.85 % 2032 4.0% AA+ AA+ Canada **Financial** Deutschland 2.6 % 2033 3,2% Government AAA AAA Germany US Treasury 4.13 % 2032 2.9% **United States** AA+AA+Government Temasek Financial 3.5 % 2033 2,8% **Financial** AAA AAA Singapore UBS Group 4.75 % 2032 A-2.6% Switzerland **Financial** Α-BNP Paribas 4.38 % 2029 2,6% France **Financial** Α-A-France (Govt of) 2.25 % 2024 AA-2.6% France Government AA-Iliad 5.375 % 2027 2,3% France Communications BB BB BNP Paribas 6.88 % PERP (Call 2029) BBB. BBB-2,0% France **Financial** Veolia Environnement 5.99 % PERP (Call 2028) 2,0% Utilities BB+ BB+ France

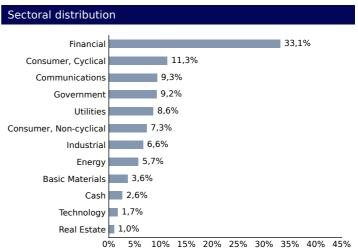
Breakdown by assets







Geographical distribution 44.1% France 12.5% Germany Switzerland 6.8% 6.6% Italy 4.8% Canada 4.5% United States United Kingdom 3,7% Singapore 2,8% Luxembourg 2,6% Spain 2,5% Portugal 1,3% Sweden 1,0% Greece 1,0% Czech Republic 0,9% Netherlands 0,7% Mexico 0,6% Cash 2,6% 0% 20% 30% 40% 50% 60% 10%



Characteristic table NAV at A (EUR) LU2604166186 DYAPRES LX 100 EUR 100 EUR Accumulation 0,8% 10% over 3% 1% None year. A (CHF) LU2604165964 DYACPRE LX 100 CHF 100 CHF Accumulation 0,8% 10% over 3% 1% None year. A (USD) LU2604166004 DYAUPRE LX 100 USD 100 USD Accumulation 0.8% 1% 10% over 3% None year. F (EUR) LU2604166269 DYFPRES LX 1.000.000 1.000.000 EUR 0,4% 10% over 3% Accumulation None None year.

Performance fee: 10% of performance > 3% (high water mark). Carbon scale (Scope 1&2): $A < 100\ 000 \le B < 1\ 000\ 000 \le C < 10000\ 000 \le D$ (Emissions in T CO2 EQ). The past results do not offer any guarantee regarding the future performance of an investment. The above breakdown information is expected to fluctuate over time.

This material has been prepared for information purposes only and shall not be regarded as an offer to buy or sell any security or financial instrument mentioned in it.

Forecasts, estimates and certain information contained herein are based upon proprietary research. Investors are advised to make an independent review and reach their own conclusions regarding the economic benefits and risks of the product and indicative terms of which are proposed herein and the legal. regulatory, tax and accounting aspects relating to the product or investment and relating to their particular circumstances. If an investor has any doubt about product suitability, he should consult the legal prospectus or contact DYNASTY AM. The value of and the income produced by products may fluctuate, so that an investor may get back less than he invested. Value and income may be adversely affected by exchange rates, equity markets and other factors.