

Dynasty Prestinvest Flexible Income

31 October 2023

Investment Objectives

Performances & Statistics

The investment objective of the Sub-Fund "Dynasty Prestinvest Flexible" Income is to achieve long term capital growth by investing in a balanced portfolio, composed of mainly fixed income securities. and in a lesser extent of equities.

Market Comment

During October, equity and bond markets continued to decline (**-3.0%** for equities and **-1.1%** for bonds). As the Israeli-Palestinian conflict intensified and internationalized, new concerns emerged.

This new fund was launched on May 12, 2023. The performance of the class F (EUR) share of the **Dynasty Prestinvest Flexible Income** fund is up by **+0.6%** since its inception.

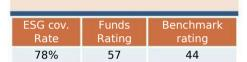
At the end of October, **97%** of the portfolio is invested.

The average YTM of the fund stands at **5.0%**. The average credit sensitivity is **3.0** and the average rating is **BBB+**. The fund is invested through **66** positions.

AUM: 26,9 M€

Management Company DYNASTY AM Recommended holding period 3-5 years Benchmark None Legal form Sicav UCITS V under Luxembourg law Country of registration

Subscription / Redemption Daily valuation. Orders can be received every trading day before 4pm (CET) Transfer Agent : UBS Europe SE, Luxembourg Branch Tél: + 352 45 12 11 Risk Scale lower risk higher risk



4

5

6

7

1

2

з

Carbon footprint **A B C D**

Sales Laurent PLUCHARD +352 2469 77 642 laurent.pluchard@dynasty-am.lu

Henri RAYOT

+352 2469 77 644 henri.rayot@dynasty-am.lu

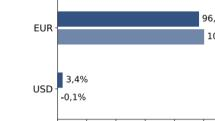
share	NAV	1 month	3 years ann.	5 years ann.	2022	2021	2020	2019	2018	2017	2016	Risk ratio	
												Yield to Maturity	5,0%
F EUR	100,6	0,4%										Credit Sensitivity	3,0
												Interest Rate Sensitivity	2,9
												Credit Spread	135 bp
												Notation moyenne	BBB+



Dynasty Prestinvest Flexible Income

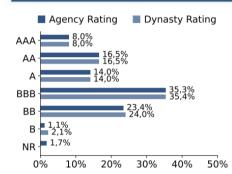
31 October 2023

Main position - Cumulated top ten: 34,9%						
Instrument	Weight	Country Sector		Agency Rating	Dynasty Rating	
France (Govt of) 0 % 2023	8,9%	France	Government	AA	AA	
Deutschland 2.6 % 2033	5,1%	Germany	Government	AAA	AAA	
US Treasury 4.13 % 2032	3,4%	United States	Government	AA+	AA+	
BNP Paribas 4.38 % 2029	3,1%	France	Financial	A-	A+	
France (Govt of) 2.25 % 2024	3,0%	France	Government	AA-	AA-	
lliad 5.38 % 2027	2,6%	France	Communications	BB	BB	
Temasek Financial 3.5 % 2033	2,6%	Singapore	Financial	AAA	AAA	
BNP Paribas 6.88 % PERP (Call 2029)	2,2%	France	Financial	BBB-	BBB-	
Forvia 7.25 % 2026	2,0%	France	Consumer, Cyclical	BB	BB	
Fresenius 5 % 2029	2,0%	Germany	Consumer, Non-cyclical	BBB-	BBB-	
Breakdown by assets	Break	down by currend	Cy Rat	ing breakdown		
		Before hedging	After hedging	Agency Rating	Dynasty Rating	
Corporate Bond - 88.0%			AAA	8,0%		
	EUR -		96,6% AA	16,5% 16,5%		
Commercial Paper - 8.9%			100,1% A	14,0%	35.3%	



20% 40%

0%



Geographical distribution

Cash - 3.1%

France 49,0% Government 20,4% Germany 15.7% 19.7% Financia 5,8% Italy 13,7% Consumer, Cyclical United States 5,3% 11,0% Consumer, Non-cyclical 4.8% Switzerland 8,2% United Kingdom 4.0% Communications Singapore 2,6% 7.8% Industrial Luxembourg 2,3% Portugal 1,5% Greece 1,2% 5.7% Energy 3.9% Utilities Israel 1,1% Basic Materials 3,7% Sweden 1,1% Cash 3.1% Czech Republic 1,0% Technology 2.1% Cash 3,1% Real Estate 0,7% Other 1,5% 0% 5% 10% 15% 20% 25% 30% 35% 20% 30% 40% 50% 60% 0% 10%

60% 80% 100% 120%

Sectoral distribution

Characteristic table

Share	ISIN	Bloomberg	NAV at inception	Minimum subscription	Income allocation	Management fee	Performance fee	Entree fee	Exit fee
A (EUR)	LU2604166186	DYAPRES LX	100 EUR	100 EUR	Accumulation	0,8%	10% over 3% year.	0.01	None
A (CHF)	LU2604165964	DYACPRE LX	100 CHF	100 CHF	Accumulation	0,8%	10% over 3% year.	0.01	None
A (USD)	LU2604166004	DYAUPRE LX	100 USD	100 USD	Accumulation	0,8%	10% over 3% year.	0.01	None
F (EUR)	LU2604166269	DYFPRES LX	1.000.000 EUR	1.000.000 EUR	Accumulation	0,4%	10% over 3% year.	None	None

Performance fee: 10% of performance > 3% (high water mark). Carbon scale (Scope 1&2) : A < 100 000 \leq B < 1 000 000 \leq C < 10000 000 \leq D(Emissions in T CO2 EQ). The past results do not offer any guarantee regarding the future performance of an investment.

This material has been prepared for information purposes only and shall not be regarded as an offer to buy or sell any security or financial instrument mentioned in it. Forecasts, estimates and certain information contained herein are based upon proprietary research. Investors are advised to make an independent review and reach their own conclusions regarding the economic benefits and risks of the product and indicative terms of which are proposed herein and the legal. regulatory. tax and accounting aspects relating to the product or investment and relating to their particular circumstances. If an investor has any doubt about product suitability, he should consult the legal prospectus or contact DYNASTY AM. The value of and the income produced by products may fluctuate, so that an investor may get back less than he invested. Value and income may be adversely affected by exchange rates, equity markets and other factors.